UNICORN ISLAND

CREATE A UNICORN HIDEAWAY FOR READING

Just off the coast of Foggy Harbor, you'll find a secret island where magical creatures have hidden themselves away. Now you can create your own hideaway, perfect for your own reading adventures!


BUILDING YOUR HIDEAWAY:


Materials: couch cushions and/or a table, blankets, pillows, and flashlight.

Prop up couch cushions to make a cozy enclosure for one, or toss a blanket over a table to create a cave big enough for company! Pack extra blankets and pillows for extra comfort, and enough books to fill an afternoon with adventure.

ADD A TOUCH OF MAGIC:

Once you've constructed your hideaway, don't forget the decorations! See the next pages for a printout pennant banner, bookmark, and door hanger.





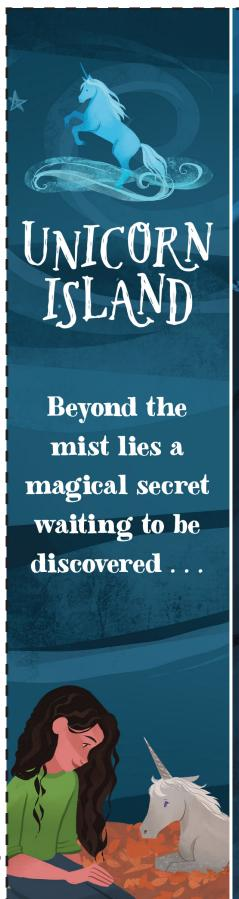
Print and cut out each pennant shape. Fold each over a long piece of string and secure in place with tape or a glue stick. Then hang your banner inside or outside your hideaway! For longer banners, print multiple copies.



Print and cut out each pennant shape. Fold each over a long piece of string and secure in place with tape or a glue stick. Then hang your banner inside or outside your hideaway! For longer banners, print multiple copies.

BOOKMARK

Print, cut, and fold bookmark.





Fold along the white line.

UNICORN DOOR HANGER

Print, fold in half, and cut out a Unicorn Island door hanger decoration! Hook to the doorknob outside your hideaway, then get to reading!

